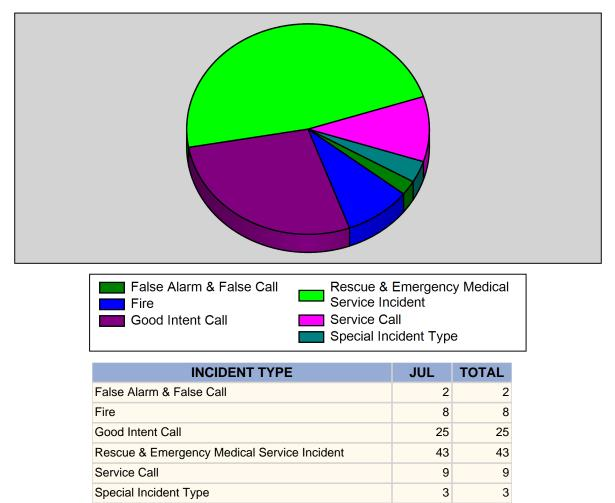
Aurora, OR

This report was generated on 8/3/2020 7:45:37 AM



### Major Incident Types by Month for Date Range

Start Date: 07/01/2020 | End Date: 07/31/2020



Only REVIEWED incidents included

Total



90

90

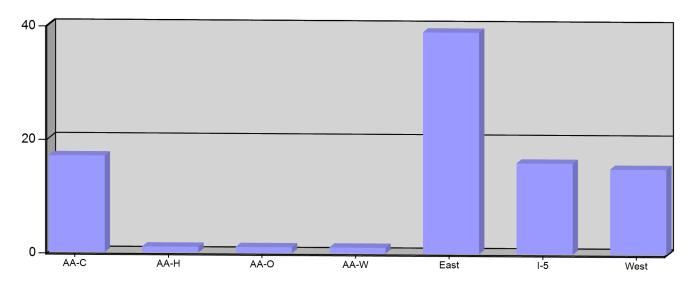
#### Aurora, OR

This report was generated on 8/3/2020 7:44:44 AM



#### Incident Count per Zone for Date Range

Start Date: 07/01/2020 | End Date: 07/31/2020



ZONE	# INCIDENTS
AA-C - Assist Agency-Canby	17
AA-H - Assist Agency-Hubbard	1
AA-O - Assist Agency-OTHER	1
AA-W - Assist Agency-Woodburn	1
East - East of I-5	39
I-5 - On Interstate 5	16
West - West of I-5	15
TOTAL:	90

Zone information is defined on the Basic Info 3 screen of an incident. Only REVIEWED incidents included. Archived Zones cannot be unarchived.

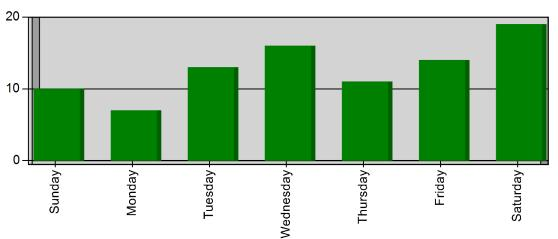


Aurora, OR

This report was generated on 8/3/2020 7:45:11 AM

### Incidents by Day of the Week for Date Range

Start Date: 07/01/2020 | End Date: 07/31/2020



DAY OF THE WEEK	<b># INCIDENTS</b>
Sunday	10
Monday	7
Tuesday	13
Wednesday	16
Thursday	11
Friday	14
Saturday	19
TOTAL	90

EMERGENCY emergencyreporting.com Doc Id: 445 Page # 1

Only REVIEWED incidents included

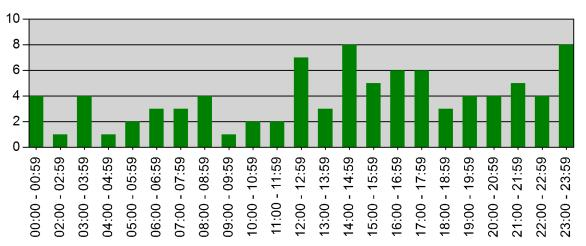


Aurora, OR

This report was generated on 8/3/2020 7:43:59 AM

#### Incidents by Hour for Date Range

Start Date: 07/01/2020 | End Date: 07/31/2020



HOUR	# of CALLS
00:00 - 00:59	4
02:00 - 02:59	1
03:00 - 03:59	4
04:00 - 04:59	1
05:00 - 05:59	2
06:00 - 06:59	3
07:00 - 07:59	3
08:00 - 08:59	4
09:00 - 09:59	1
10:00 - 10:59	2
11:00 - 11:59	2
12:00 - 12:59	7
13:00 - 13:59	3
14:00 - 14:59	8
15:00 - 15:59	5
16:00 - 16:59	6
17:00 - 17:59	6
18:00 - 18:59	3
19:00 - 19:59	4

Only REVIEWED incidents included



NRORA SAR

HOUR	# of CALLS
20:00 - 20:59	4
21:00 - 21:59	5
22:00 - 22:59	4
23:00 - 23:59	8

Only REVIEWED incidents included

